

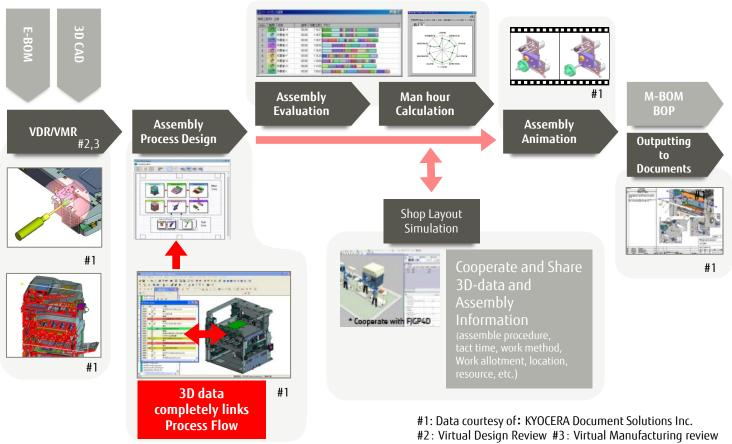
Overview of Service / Solution FUJITSU Manufacturing Industry Solution COLMINA Digital Manufacturing FJVPS



What is FJVPS?

Digital Manufacturing

Supports production preparation work such as assembly procedure, man-hour calculation, process design, resource review, assembly ability evaluation, business form creation and worker education.



Customer Benefits

FJVPS realizes, improvement with design t of quality and production time of the early period of mass production as well as early quality. The simple operation that even a CAD inexperienced person is usable.

Effect Case by FJVPS

Q: Quality Improvement

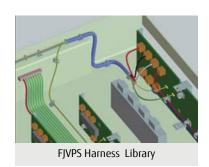
- 50-80% of the design error was detected on a virtual prototype beforehand.
- The remaining defect item concerning assembly vanished before it approved.
- The drawing change rate after approval became 1/6.
- Defective assembly was able to be reduced to 1/5 in 1.5 years.
- The assembly trouble 80% reduction that was the initial goal was achieved in four years.


C: Productivity Enhancement and Cost Reduction

- The start-up period of the prototype was able to be adjusted to 1/15.
- The development period was shortened to six months, and the development cost was reduced to 1/2.
- FJVPS harness option was used, and the design period was able to be moved up for one month.

D: Shortening at Lead Time and Period


- The man-hour of making the work procedure manual has been reduced by 30-40%.
- Communication between design and other business segment have been improved.
- Suggestions for improvement(ex. Mechanism operation, assembly, and check of serviceability) became possible without a real machine.
- The metal mold correction cost was reduced by half by the front-loading by FJVPS.





Human / Tool Model Verification





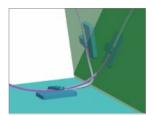
Checking Tool



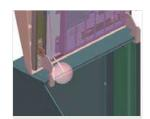
Checking Operation

Create / Review Harness

The harness follows the moving parts. The length of the harness is calculated automatically.



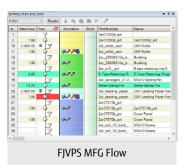
The harness follows the moving parts. The length of the harness is calculated automatically.

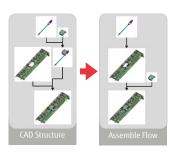


Dynamic interference check / easy route modification

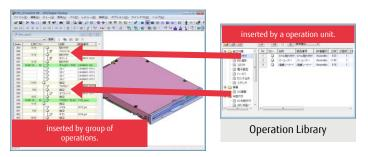
Assembly Process Design

Easy to edit to the structure and procedure for assembling the CAD assembly structure.





Operation information (structure, procedure, man hour, jig/tool, auxiliary material and so on) necessary for product assembly can be entered on FJVPS MFG Flow.




These information can be registered with Operation Library and can be insert in MFG Flow automatically.

Man Hour Calculation

Assembly man-hour can be calculated while checking 3D model.



It is also possible to simulate the line balance by using the calculated man-hour information and 3D assembly animation.



Create assembly animation

FIVPS distinguishes the installation direction of the part without depending on the product shape and defines an assembling direction and the viewpoint direction of the part for creating assembling animation by 1 operation. Because it can insert the assembling line, auto shape and images, it is possible to express the intention of the engineer easily clearly.

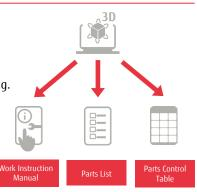




Snapshot of the Assembling Work

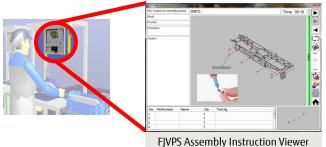
Outputting to Documents

Manufacturing flow information and snapshots of each process are output by 1 operation and are used for various document making. Not only making time is shortened, but also can prevent the leak of the correction by outputting it from the latest 3D model data.



Work Instructions on the Production Line

The screen display switches according to the progress of work. It is also possible to record working hours.



Shimadzu Corporation (analytical & measuring instruments)



Liquid chromatograph mass spectrometer "LCMS-IT-TOF"

- (1) The start of production duties was hastened by a design revue using FJVPS. Rework and frequency of trial productions of actual equipment were decreased.
- (2) Man-hours required for document preparation (assembly procedure sheets, parts lists, service manuals, instruction manuals, etc.) were cut in half.
- Man-hours required for the illustrations of harnesses and cables has been reduced by 10%.
- (3) Product information data sharing with the FIVPS server. Work efficiency, consistency and maintainability are improved.

AMADA (Metalworking machinery and devices)




Prior study/review, decision of wiring and piping routes

Reduction of indirect operations, logistic cost, and improvement of maintenance serviceability have been achieved in addition to a 50% reduction of the product development period.

- (1) Promoting front loading, and aiming at reduction of development period & cost reduction. It was possible to shorten the period from development to release on the market to 11 months, which had conventionally required about 2 years.
- (2) A study/review for grouping and routing of wiring, hoses, etc. by utilizing FJVPS is executed from the planning stage. The development man-hour and time related to wiring and piping were reduced by 40%.
- FJVPS has also been utilized for the study/review on optimization of efficient loading methods on trucks as well as containers for overseas transportation. The success of such efforts has brought about a 19% reduction in logistic expense and a 30% reduction in the logistic delivery period.

Jatco (Automatic transmission for automobiles)



Animation for proficiency in work at vital points

- (1) Challenges in reducing lead time before starting mass production. Jatco has undertaken formulation of the environment for utilizing 3D data where the functions of products, component characteristics and names, relationship with preceding & post processes about components to be assembled in charge, and precautions for safety can be learnt virtually.
- (2) Work proficiency before formulation of a mass-production line is realized using the animation function of FJVPS. The drawing change rate after approval became 1/6.
- The staff in charge of the production site can routinely make full use of DMU, and feedback knowledge of the site into the animation for work proficiency by themselves.
- The variability of the teacher side was also reduced on a global scale on certain projects, and as a result, the man-hours, on the student side after proficiency was also reduced by nearly 40%.

Module functions																			
Module	Display 3D-model shape	Display MFG flow, MFG animation playback	Measurement , Cross section	Create / review harness	Create assembly annotations	Edit assembling flow	Assembly / disassembly animation creation	Detecting collisions in animation	Output flow info, Output snap shots	Interferen <i>ce/</i> clearance check	Mechanism setting	Human , Tools	Design review	Engineering change	Man-hour estimation	Assemblability evaluation	Process split, Resource assignment	Edit process information	Touch panel operations
FJVPS Standard	•	•	•		•	•	•	•	•	•	•	•	•	•	•	•	•	•	•
FJVPS Harness				•															
FJVPS Assembly Animation (Create Assembly Animation)	•	•	•		•	•	•	•											•
FJVPS Document Interface									•										
FJVPS Viewer	•	•	•																•
FJVPS Assembly Instruction Viewer	•	•																	•

FJVPS Standard, MFG, DMU: Floating license FJVPS Viewer: license free

FJVPS Assembly Animation, Document Interface: Floating license and Stand alone license FJVPS DMU is necessary to run FJVPS MFG and Harness.
FJVPS Assembly Animation is necessary to run FJVPS Document Interface.

CAD Data Interface

NX, PTC Creo Elements/Direct, PTC Creo Parametric, SolidWorks, Solid Edge, CATIA V5*, Autodesk Inventor, FJICAD SX, FJICAD MX, Parasolid*, JT*, STL, VML 2.0 All Interfaces except CATIA V5, JT and Parasolid * are offered free.

Contact

FQS Poland Sp. z o. o

Mob.: (+48) 429 43 45 | E-mail: plm@fqs.pl

Information in this document is as of March, 2022 and is subject to change without notice.

Page 4 of 4 Version: 2.3